





## Agenda:

- 1. Survey results
- 2. ICE Kraków Congress Centre
- 3. Online Congress Platform
- 4. Poster presentations
- 5. Presentations
- 6. The next steps







# いい

## **Survey results**



How can we improve your experience? - AE Congress needs survey for Speakers and Presenters

By filling in the survey, you will help us with creating a friendly environment for every Speaker and Poster Presenter - both online and on-site in Cracow. The survey is anonymous.



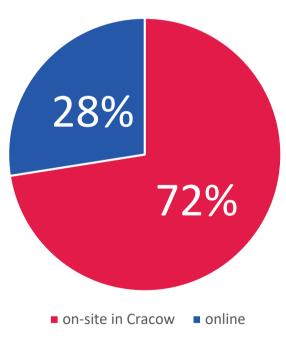




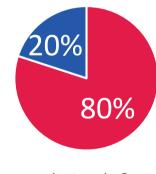


## **Survey results**

Type of attendance

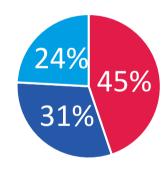


Familiarizing with the venue



- on-site tour in Cracow
- online walkthrough

Familiarizing with the platform



- pdf guide
- video/webinar
- online meetings







## **Survey results**

#### Preferred type of contact



- Registration: kongres@jim.org
- General questions: <u>ae.congress2022@jim.org</u>
- Presentations/Programme: m.grobelna@jim.org
- About the venue/platform: a.swigon-kleszcz@jim.org
- About hotels/Cracow: <u>agnieszka.bryk@symposium.pl</u>
- Sending in materials for posters/presentations: ae.poster@jim.org

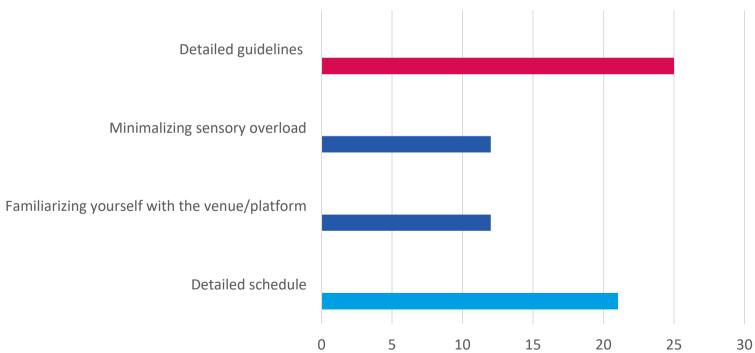






## **Survey results**

#### What will improve your experience?











## **Survey results**

## To improve your experience we will:

- 1. Have a tour through ICE Kraków Congress Centre on the first day **if you arrive early enough!**
- 2. Let you access the Congress Platform **early in October** to familiarize you with it.
- 3. Provide you with **guidelines** and **practical information**.









## **Venue: ICE Kraków Congress Centre**



- 1. Website: icekrakow.pl/en
- 2. 7th October: **tour with volunteers**
- 3. Video presentation



## Venue: ICE Kraków Congress Centre – virtual tour



Link to the video: <a href="https://www.youtube.com/watch?v=UNkbZrtiTI4">https://www.youtube.com/watch?v=UNkbZrtiTI4</a>



## **Venue: ICE Kraków Congress Centre**

#### **Important links:**

- 1. The map of the venue: <a href="http://icekrakow.pl/en/about-ice-krakow">http://icekrakow.pl/en/about-ice-krakow</a>
- 2. How to get to the venue: <a href="http://icekrakow.pl/en/practical-informations">http://icekrakow.pl/en/practical-informations</a>
- 3. Who to contact in case of questions about the venue?
  - Anna: a.swigon-kleszcz@jim.org





#### **Recommended hotels**

#### **Important links:**

- 1. What hotels are near the venue:
  - http://icekrakow.pl/en/discover-krakow
- If you want to book a hotel through the Congress Registration site: <u>CLICK HERE</u>
- 3. Who to contact in case of questions about the nearby hotels:
  - Agnieszka: <u>agnieszka.bryk@symposium.pl</u>









## Online platform: similar to the Autistic Days platform:



Privacy Policy Regulations Support powered by **BluPlatform.io** © 2022





Due to the requests, we are organizing 2 poster sessions:

- 1. E-poster presentations for those attending online & onsite. Please note that every poster presenter needs to deliver online posters for the online platform whether they are attending online or onsite.
- 2. Traditional poster presentations for those attending onsite. Please note, that these will not be streamed nor translated. It is crucial to deliver your e-posters and presentations as well.





#### **Guidelines for the online e-poster session:**

https://drive.google.com/file/d/1A6FeCKtJ4fs-WttoA5rmvRvPLLeg8b0Y/view?usp=sharing

#### Checklist for the online e-poster session:

https://docs.google.com/document/d/1ivd9zVd196HbBMXDaSQRhwhFQMQSUoK T 2ltRnSfms/edit?usp=sharing









- Before designing your poster, please read and apply as much as possible Autism-Europe guidelines for speaking about autism: <a href="https://www.autismeurope.org/about-autism/acceptable-language/">https://www.autismeurope.org/about-autism/acceptable-language/</a>.
- The poster text shall be written in **English**, to be understood by all.
- The size for the e-poster for the online platform is: **3840** x **2160** px in the png or jpeg format and a smaller version in **1192** x **670** px size in the png or jpeg format.









- There are 5 e-poster sessions, during which your poster or **3-minute** presentations or videos will be broadcasted, and translated for the online stream.
- If you are attending onsite in Cracow and want to present your eposter live, please prepare a 3 minute-speech.
- If you are attending online and want to present your e-poster online live, please prepare a 3-minute speech.









- You are responsible for delivering the materials outlined in the guidelines for the online poster session.
- To do so, please email all materials to: <u>ae.poster@jim.org</u>
- In case of questions about the posters email Margaret: <u>m.grobelna@jim.org</u>









- The posters are grouped into topic areas indicated during the submission process.
- Every e-poster will be given an e-poster number, indicating the number of the e-poster session and allocated a timeslot to be broadcasted during the poster session.
- Example: the e-poster number A-1 will indicate the first poster to be broadcasted during the first poster session at 10:30, on the morning of Friday, the 7th October.









Your exact e-poster number and your time slot for the online session will be announced on the 7th September on the Congress site.







The e-poster sessions are held at the following times:

#### Friday, 7th October

10:30-13:00 – E-poster Session A

14:30-18:30 – E-poster Session B

#### Saturday, 8th October

9:00-13:00 - E-poster Session C

14:30-18:00 - E-poster Session D

#### Sunday, 9th October

8:40-12:15 – E-poster Session E







Please note, that even if you want to present your poster traditionally, as a printed poster at the venue, you have to submit the online version of your poster as well!

- You are responsible for delivering the materials for the online poster session.
- To do so, please email all materials to: <u>ae.poster@jim.org</u>





#### **Guidelines for the online poster session:**

https://drive.google.com/file/d/1A6FeCKtJ4fs-WttoA5rmvRvPLLeg8b0Y/view?usp=sharing

#### Checklist for the online poster session:

https://docs.google.com/document/d/1ivd9zVd196HbBMXDaSQRhwhFQMQSUoK T 2ltRnSfms/edit?usp=sharing









- Before designing your poster, please read and apply as much as possible Autism-Europe guidelines for speaking about autism: <a href="https://www.autismeurope.org/about-autism/acceptable-language/">https://www.autismeurope.org/about-autism/acceptable-language/</a>.
- You are responsible for printing, bringing and putting up your own poster.
- The poster text shall be written in English, to be understood by all.
  Please note that there won't be any translators available at this
  session! You may request volunteers to help with translation if
  available.





- Posters must be A0 size as an absolute maximum, and in portrait orientation – that is: 119 cm high x 84 cm wide.
- Please inform us by the 16th September that you plan to present your poster at the venue in the traditional way.
- Please note you should remain by your poster during the whole session so that you can answer delegates' questions. Please note that there won't be any translators available at this session, so you need to speak English.





The traditional poster sessions are held at the following times:

#### Friday, 7th October

13:00-13:40 — Poster Session A

13:50-14:30 - Poster Session B

#### Saturday, 8th October

13:00-13:40 — Poster Session C

13:50-14:30 — Poster Session D

#### Sunday, 9th October

8:00-8:40 – Poster Session E









## Presentations – what you need to know

There are 2 types of oral presentations during the Congress:

#### Symposia presentations

- 15 minute long
- Lead by a Moderator
- Ending in a Q/A or discussion

#### **Oral session presentations**

- 10 minute long
- Moderator helps with timing
- Ending in a short Q/A or discussion





## Presentations – how to prepare a presentation?

For those preparing the presentations for the first time, you can use this document as a guideline:

https://docs.google.com/document/d/1UkHTdQjvGLFsCafbNiYaYAjqW IhjP3tZ/edit?usp=sharing&ouid=112753355354714885868&rtpof=true &sd=true

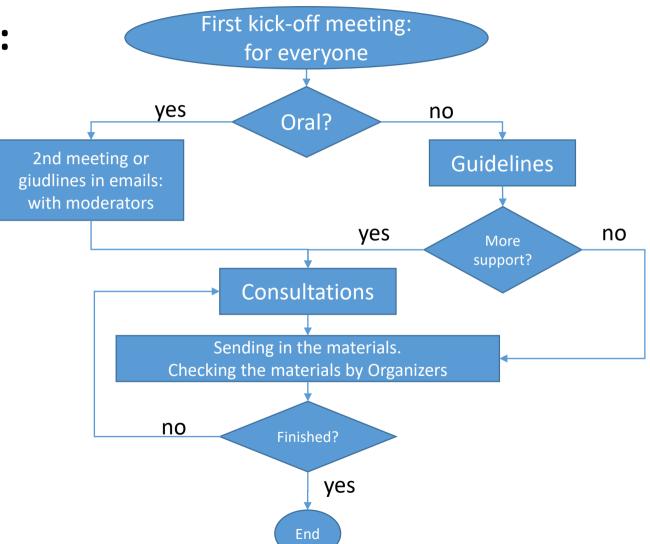
You can use this template for a **PowerPoint 16:9 presentation**:

https://docs.google.com/presentation/d/1vkn38HocL7nfOl8n4FF6EyPbvQHlVwYM/edit#slide=id.p1





**Next steps:** 









### **Updated schedule for next steps:**

- 15th-31th August: <u>updated programme published</u>
- Early September: first guidelines for presenters (included in this presentation) ☑
- First weeks of September: contact with Moderators and Presenters
- 16th September: deadline for sending in the presentations, posters, poster presentations and additional materials
- September: Meetings and consultations with Moderators (<u>scheduled separately</u>)
- 16th-30th September: individual consultations
- 30th September: end of the support programme



